



Cambridge International Examinations

Cambridge International General Certificate of Secondary Education

CANDIDATE NAME			
CENTRE NUMBER		CANDIDATE NUMBER	
MATHEMATICS			0580/41
Paper 4 (Extended)		Oct	ober/November 2014
			2 hours 30 minutes
Candidates answer or	the Question Paper.		
Additional Materials:	Electronic calculator	Geometrical instrume	inte

READ THESE INSTRUCTIONS FIRST

Write your Centre number, candidate number and name on all the work you hand in.

Write in dark blue or black pen.

You may use an HB pencil for any diagrams or graphs.

Do not use staples, paper clips, glue or correction fluid.

DO NOT WRITE IN ANY BARCODES.

Answer all questions.

If working is needed for any question it must be shown below that question.

Tracing paper (optional)

Electronic calculators should be used.

If the degree of accuracy is not specified in the question, and if the answer is not exact, give the answer to three significant figures. Give answers in degrees to one decimal place.

For π , use either your calculator value or 3.142.

At the end of the examination, fasten all your work securely together.

The number of marks is given in brackets [] at the end of each question or part question.

The total of the marks for this paper is 130.

The syllabus is approved for use in England, Wales and Northern Ireland as a Cambridge International Level 1/Level 2 Certificate.



© UCLES 2014

1 ((a)	A compa	ny makes	compost b	y mixing	loam	sand and	coir in t	he follo	wing ratio.

loam: sand: coir = 7:2:3

(i) How much loam is there in a 72 litre bag of the compost?

Answer(a)(i) litres [2]

(ii) In a small bag of the compost there are 13.5 litres of coir.

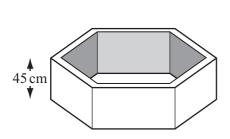
How much compost is in a small bag?

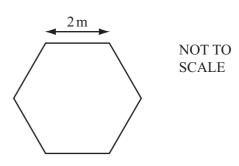
Answer(a)(ii) litres [2]

(iii) The price of a large bag of compost is \$8.40. This is an increase of 12% on the price last year.

Calculate the price last year.

(b) Teresa builds a raised garden bed in the shape of a hexagonal prism.



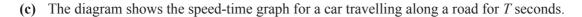


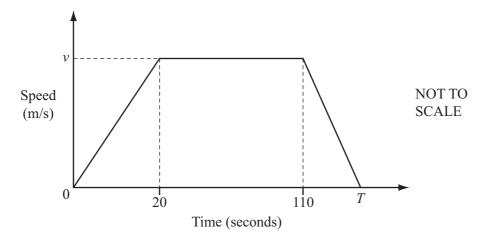
The garden bed has a height of 45 cm.

The cross section of the inside of the garden bed is a regular hexagon of side 2 m.

(i)		w that the area of the cros gnificant figures.	ss section of th	e inside of the	garden bed is	10.4111,	
	Ans	wer(b)(i)					
(ii)	Calo	culate the volume of soil nee	eded to fill the g	arden bed.			[3]
				Answer(b)(ii)			m ³ [2]
(iii)		esa wants to fill the garden b sees this advertisement in th		top soil.			m ³ [2]
(iii)			ne local garden	top soil.			m³ [2]
(iii)		sees this advertisement in the	ne local garden	top soil. centre.			m³ [2]
(iii)		sees this advertisement in the	Number	top soil. centre.	ırchased		m ³ [2]

2	(a)	Rearrange the formula $v^2 = u^2 - 2as$ to make u the subject.	
		$Answer(a) u = \dots$	[2]
	(b)	Chuck cycles along Skyline Drive. He cycles $60 \mathrm{km}$ at an average speed of $x \mathrm{km/h}$. He then cycles a further $45 \mathrm{km}$ at an average speed of $(x + 4) \mathrm{km/h}$. His total journey time is $6 \mathrm{hours}$.	
		(i) Write down an equation in x and show that it simplifies to $2x^2 - 27x - 80 = 0$.	
		Answer(b)(i)	
			[4]
		(ii) Solve $2x^2 - 27x - 80 = 0$ to find the value of <i>x</i> .	
		$Answer(b)(ii) x = \dots$	[3]





To begin with the car accelerated at $0.75 \,\mathrm{m/s^2}$ for 20 seconds to reach a speed of $v\,\mathrm{m/s}$.

(i) Show that the speed, v, of the car is 15 m/s.

Answer(c)(i)

[1]

(ii) The total distance travelled is 1.8 kilometres.

Calculate the total time, *T*, of the journey.

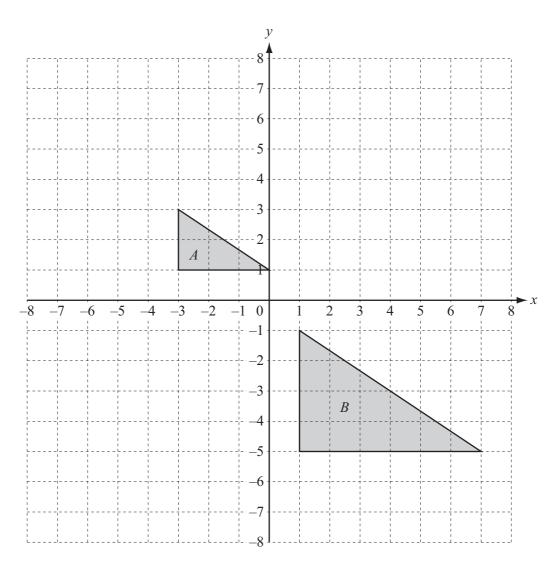
Answer(c)(ii) seconds [4]

(d) Asma runs 22 kilometres, correct to the nearest kilometre. She takes $2\frac{1}{2}$ hours, correct to the nearest half hour.

Calculate the upper bound of Asma's speed.

Answer(d) km/h [3]

3



- (a) Draw the image when triangle A is reflected in the line x = 0. [1]
- **(b)** Draw the image when triangle A is rotated through 90° anticlockwise about (-4, 0). [2]

(ii) Complete the following statement.

Area of triangle A: Area of triangle $B = \dots$ [2]

(d)	Wri	te down the matrix that represents a stretch, factor 4 with the y-axis invariant.
		Answer(d) $ () [2]$
(e)	(i)	On the grid, draw the image of triangle A after the transformation represented by the matrix $\begin{pmatrix} 1 & 0 \\ 2 & 1 \end{pmatrix}$.
	(ii)	Describe fully this single transformation.
		Answer(e)(ii)
((iii)	Find the inverse of the matrix $\begin{pmatrix} 1 & 0 \\ 2 & 1 \end{pmatrix}$.
		Answer(e)(iii) [2

4	(a) Expand and simplify.		
	(i) $4(2x-1)-3(3x-5)$		
		Angsuan(a)(i)	[2]
	(ii) $(2x-3y)(3x+4y)$	Answer(a)(i)	[2]
		Answer(a)(ii)	[3]
	(b) Factorise. $x^3 - 5x$		
		Answer(b)	[1]
	(c) Solve the inequality. $\frac{2x+1}{3} = \frac{5x-8}{4}$		
		Answer(c)	[3]

(d) (i)
$$x^2 - 9x + 12 = (x - p)^2 - q$$
 Find the value of p and the value of q .

$$Answer(d)(i) p = \dots$$

$$q = \dots$$
 [3]

(ii) Write down the minimum value of $x^2 - 9x + 12$.

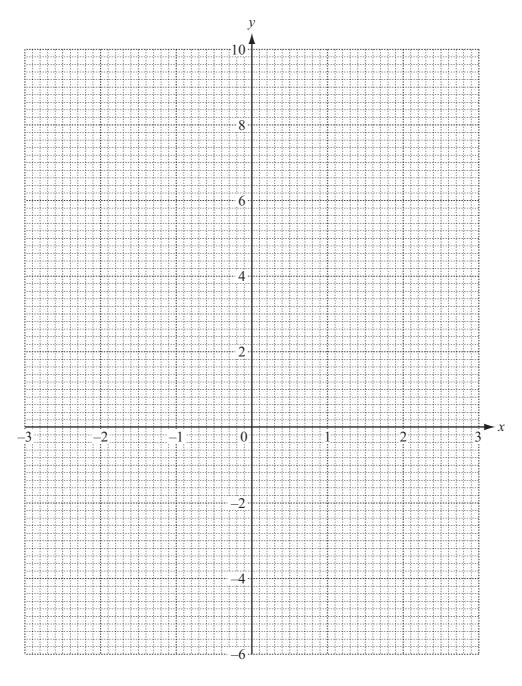
(iii) Write down the equation of the line of symmetry of the graph of $y = x^2 - 9x + 12$.

Answer(d)(iii)[1]

5 (a) Complete the table of values for $y = x^2 + \frac{3}{x}$, $x \ne 0$.

x	-3	-2	-1	-0.5	0.4	0.6	1	1.5	2	3
y	8	2.5		-5.8	7.7	5.4	4	4.3		10

(b) Draw the graph of $y = x^2 + \frac{3}{x}$ for $-3 \ Y \ x \ Y \ -0.5$ and $0.4 \ Y \ x \ Y \ 3$.



[5]

[2]

(c) Use your graph to solve the equation $x^2 + \frac{3}{x} = 5$.

Answer(c)
$$x =$$
 or $x = ...$ [3]

(d) By drawing a suitable straight line, solve the equation $x^2 + \frac{3}{x} = x + 5$.

Answer(d)
$$x =$$
 or $x = ...$ [4]

6 A company tested 200 light bulbs to find the lifetime, *T* hours, of each bulb. The results are shown in the table.

Lifetime (T hours)	Number of bulbs
0 < T Y 1000	10
1000 < T Y 1500	30
1500 < T Y 2000	55
2000 < T Y 2500	72
2500 < T Y 3500	33

(a) Calculate an estimate of the mean lifetime for the 200 light bulbs.

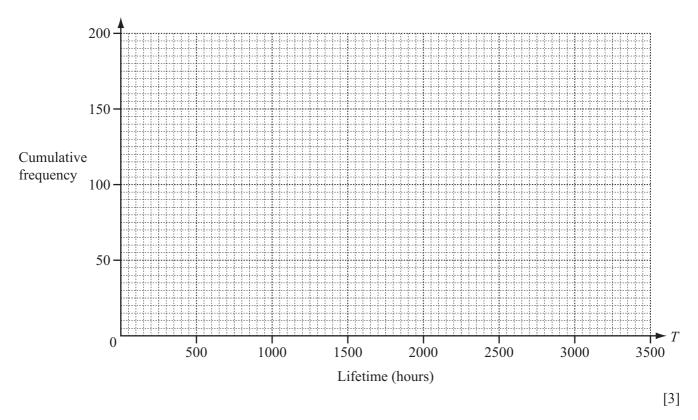
Answer(a)		hours	[4]
-----------	--	-------	-----

(b) (i) Complete the cumulative frequency table.

Lifetime (<i>T</i> hours)	TY 1000	TY 1500	T Y 2000	TY 2500	T Y 3500
Number of bulbs					

[2]





(iii) The company says that the average lifetime of a bulb is 2200 hours.

Estimate the number of bulbs that lasted longer than 2200 hours.

Answer(h)(iii)	[2]

(c) Robert buys one energy saving bulb and one halogen bulb.

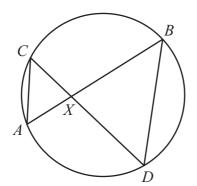
The probability that the energy saving bulb lasts longer than 3500 hours is $\frac{9}{10}$.

The probability that the halogen bulb lasts longer than 3500 hours is $\frac{3}{5}$.

Work out the probability that exactly one of the bulbs will last longer than 3500 hours.

Answer(c)		[4]
-----------	--	-----

7 (a) The diagram shows a circle with two chords, AB and CD, intersecting at X.



NOT TO SCALE

(i) Show that triangles ACX and DBX are similar.

Answer(a)(i)

[2]

- (ii) AX = 3.2 cm, BX = 12.5 cm, CX = 4 cm and angle $AXC = 110^{\circ}$.
 - (a) Find DX.

$$Answer(a)(ii)(a) DX = \dots cm [2]$$

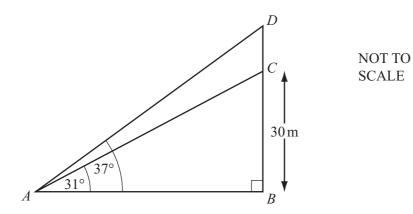
(b) Use the cosine rule to find AC.

$$Answer(a)(ii)(b) AC =$$
 cm [4]

(c) Find the area of triangle BXD.

Answer(a)(ii)(c) cm² [2]

(b)



In the diagram, BC represents a building 30 m tall.

A flagpole, DC, stands on top of the building.

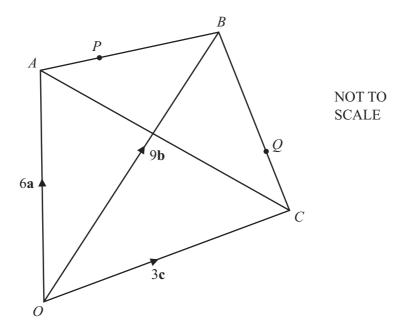
From a point, *A*, the angle of elevation of the top of the building is 31°.

The angle of elevation of the top of the flagpole is 37°.

Calculate the height, DC, of the flagpole.

Answer(b) m [5]

8



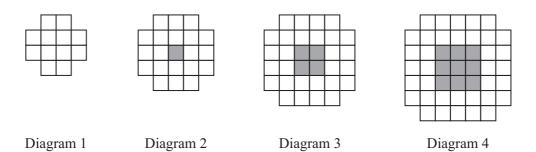
In the diagram, O is the origin and $\overrightarrow{OA} = 6\mathbf{a}$, $\overrightarrow{OB} = 9\mathbf{b}$ and $\overrightarrow{OC} = 3\mathbf{c}$. The point P lies on AB such that $\overrightarrow{AP} = 3\mathbf{b} - 2\mathbf{a}$. The point Q lies on BC such that $\overrightarrow{BQ} = 2\mathbf{c} - 6\mathbf{b}$.

(a) Find, in terms of **b** and **c**, the position vector of *Q*. Give your answer in its simplest form.

Answer(a)		[2]
-----------	--	----	---

(b) Fin	nd, in terms of a and c, in its simplest form	
(i)	\overrightarrow{AC} ,	
	$Answer(b)(i) \overrightarrow{AC} = \dots$	[1]
(ii)	\overrightarrow{PQ} .	
	$Answer(b)(ii) \overrightarrow{PQ} = \dots$	[2]
	explain what your answers in part (b) tell you about PQ and AC .	
An	nswer(c)	
		[2]

9



(a) Complete the columns in the table for Diagram 4 and Diagram n.

Diagram	1	2	3	4	n
Number of white squares	12	20	28		
Number of grey squares	0	1	4		
Total number of squares	12	21	32		(n+1)(n+5)

(b) Work out the number of the diagram which has a total of 480 squares.

Answer(b) [2]

[6]

	19	
(c) The	e total number of squares in the first n diagrams is	
	$\frac{1}{3}n^3 + pn^2 + qn.$	
(i)	Use $n = 1$ in this expression to show that $p + q = 11\frac{2}{3}$.	
	Answer(c)(i)	
		F13
(**)		[1]
(ii)	Use $n = 2$ in the expression to show that $4p + 2q = 30\frac{1}{3}$.	
	Answer(c)(ii)	
		[2]
(iii)	Find the values of p and q .	
()		

 $Answer(c)(iii) p = \dots$ $q = \dots$ [3]

BLANK PAGE

Permission to reproduce items where third-party owned material protected by copyright is included has been sought and cleared where possible. Every reasonable effort has been made by the publisher (UCLES) to trace copyright holders, but if any items requiring clearance have unwittingly been included the publisher will be pleased to make amends at the earliest possible opportunity.

Cambridge International Examinations is part of the Cambridge Assessment Group. Cambridge Assessment is the brand name of University of Cambridge Local Examinations Syndicate (UCLES), which is itself a department of the University of Cambridge.