UNIVERSITY OF CAMBRIDGE INTERNATIONAL EXAMINATIONS GCE Advanced Level

MARK SCHEME for the October/November 2011 question paper for the guidance of teachers

9701 CHEMISTRY

9701/42

Paper 4 (A2 Structured Questions), maximum raw mark 100

This mark scheme is published as an aid to teachers and candidates, to indicate the requirements of the examination. It shows the basis on which Examiners were instructed to award marks. It does not indicate the details of the discussions that took place at an Examiners' meeting before marking began, which would have considered the acceptability of alternative answers.

Mark schemes must be read in conjunction with the question papers and the report on the examination.

• Cambridge will not enter into discussions or correspondence in connection with these mark schemes.

Cambridge is publishing the mark schemes for the October/November 2011 question papers for most IGCSE, GCE Advanced Level and Advanced Subsidiary Level syllabuses and some Ordinary Level syllabuses.

Page 2	Mark Scheme: Teachers' version	Syllabus	Paper
	GCE A LEVEL – October/November 2011	9701	42

1 (a) (i) either burn or shine light/uv on mixture of $H_2 + Cl_2$ but NOT heat

[1]

(ii) red/orange/brown colour of bromine decolourises/disappears steamy/misty/white fumes produced container gets warm/hot

[2]

(iii) H-H = 436

$$Cl-Cl = 244$$

$$H-Cl = 431$$

$$\Delta H = 436 + 244 - 2(431)$$

$$= -182 \text{ kJ mol}^{-1}$$

H-H = 436

$$Br-Br = 193$$

$$H-Br = 366$$

$$\Delta H = 436 + 193 - 2(366)$$

$$= -103 \text{ kJ mol}^{-1}$$

(iv) H-Br bond is weaker than the H-Cl bond – allow converse.

[1] **[8]**

(b) (i) light

(ii) bonds broken = C-H & I-I = 410 + 151 = 561bonds made = C-I & H-I = 240 + 299 = 539 ΔH = $551 - 539 = +22 \text{ kJ mol}^{-1}$

(iii) The overall reaction is endothermic or no strong bonds/only weak bonds are formed or high $\mathsf{E}_{\mathsf{act}}$

[1] **[4]**

(c) (i) homolytic fission is the breaking of a bond to form (two) radicals/neutral species/ odd-electron species

[1] [1]

(ii) •CH₂Cl the C-Br bond is the weakest or needs least energy to break/breaks most easily

[1]

easııy

[3]

(d)

4 structures: [2]

2 or 3 structures: [1]

Correct chiral atom identified

[1] [3]

[Total: 18]

Page 3	Mark Scheme: Teachers' version	Syllabus	Paper
	GCE A LEVEL – October/November 2011	9701	42

2 (a) (i) Order w.r.t.
$$[CH_3CHO] = 1$$
 [1]

Order w.r.t.
$$[CH_3OH] = 1$$
 [1]

Order w.r.t.
$$[H^{+}] = 1$$
 [1]

(ii) rate =
$$k[CH_3CHO][CH_3OH][H^{\dagger}]$$
 [1]

(iii) units =
$$\text{mol}^{-2} \text{ dm}^6 \text{ s}^{-1}$$
 [1]

(iv) rate will be
$$2 \times 4 = 8$$
 times as fast as reaction 1 (relative rate = 8) [1]

(b)

	[CH ₃ CHO] /mol dm ⁻³	[CH ₃ OH] /mol dm ⁻³	[H ⁺] /mol dm ⁻³	[acetal A] /mol dm ⁻³	[H ₂ O] /mol dm ⁻³
at start	0.20	0.10	0.05	0.00	0.00
at equilibrium	(0.20 – x)	(0.10 - 2x)	0.05	x	x
at equilibrium	0.175	0.05	0.05	0.025	0.025

(i) 3 values in second row 3 x [1]

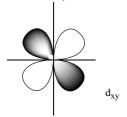
(iii)
$$K_c = \{ [acetal \mathbf{A}][H_2O] \} / \{ [CH_3CHO][CH_3OH]^2 \}$$
 [1] units = $mol^{-1}dm^3$ [1]

(iv)
$$K_c = 0.025^2/(0.175 \times 0.05^2) = 1.4(3) \text{ (mol}^{-1} \text{ dm}^3)$$
 [1] [max 9]

[Total: 15]

Page 4	Mark Scheme: Teachers' version	Syllabus	Paper
	GCE A LEVEL – October/November 2011	9701	42

3 (a) for example.... also allow d_{z2}

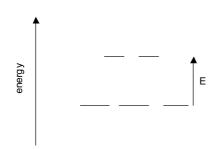


shape (4 lobes) [1]

correct label e.g. d_{xy} [1]

[2]

(b) (i)



Marks are for 5 degenerate orbitals [1]

and 3:2 split [1]

(ii) colour due to the absorption of light NOT emitted light

E = hf *or* photon's energy = E in above diagram

[1]

electron promoted from lower to higher orbital [1]

size of ΔE depends on the ligand [1]

as ΔE changes, so does f in E = hf [1]

(c) (i) O.N.(carbon) = +3 $(4 \times (-2) + 2x = -2$, thus 2x = +6) [1]

(iii)

[2]

[2]

(iv) $\underline{2} \text{ K}_3 \text{Fe}(\text{C}_2\text{O}_4)_3 \rightarrow \underline{3} \text{ K}_2\text{C}_2\text{O}_4 + \underline{2} \text{ FeC}_2\text{O}_4 + \underline{2} \text{ CO}_2$ $Or \text{ K}_3 \text{Fe}(\text{C}_2\text{O}_4)_3 \rightarrow \underline{3/2} \text{ K}_2\text{C}_2\text{O}_4 + \text{FeC}_2\text{O}_4 + \text{CO}_2$

[max 5]

[Total: 14]

Page 5	Mark Scheme: Teachers' version	Syllabus	Paper
	GCE A LEVEL – October/November 2011	9701	42

(a) (i) $C_2H_5NH_2 + HA \rightarrow C_2H_5NH_3^+ + A^-$ (HA can be H_2O , HCl etc.) [1] Allow ← instead of arrow

(ii)

ethylamine	ammonia	phenylamine
most basic		least basic

[1]

(iii) ethylamine > NH₃ due to electron-donating ethyl/alkyl group [1] phenylamine < NH₃ due to delocalisation of lone pair over ring [1]

[4]

(b) (i) $C_6H_5OH + OH^- \rightarrow C_6H_5O^- + H_2O (or \text{ with Na}^+/H_2O/A^-)$ [1]

(ii) pKa of nitrophenol is smaller/K_a is larger because it's a stronger acid/dissociates more than phenol [1] stronger because the anionic charge is spread out moreover the NO₂ group or NO₂ is electron-withdrawing

[1]

(iii) pKa = 1.0[1]

(iv) Nitro group increases acidity / electron-withdrawing groups increase acidity [1]

[5]

(c) (i) **B** is phenyldiazonium cation, $C_6H_5-N^+\equiv N$

[1]

(ii)

reaction	reagent(s)	conditions
Step 1	NaNO ₂ + HC <i>l</i> or HNO ₂ [1]	T < 10°C [1]
Step 2	H₂O / aq	heat/boil/T > 10° (both) [1]
Step 3	HNO ₃ NB HNO ₃ (aq) OK for both	dilute (both) [1]

[4]

[5]

[Total: 14]

Page 6	Mark Scheme: Teachers' version	Syllabus	Paper
	GCE A LEVEL – October/November 2011	9701	42

- 5 (a) (i) C=C double bonds / alkenes
 - (ii) -OH groups / accept alcohols or acids
 - (iii) CH₃CO- or CH₃CH(OH)- groups
 - (iv) carbonyl, >C=O, groups / accept aldehydes <u>and</u> ketones 4 × [1] [4]

(c) isomers of C

OH

cis trans

[Total: 9]

Page 7	Mark Scheme: Teachers' version	Syllabus	Paper
	GCE A LEVEL – October/November 2011	9701	42

6 (a) (i) $2H_2NCH_2CO_2H \rightarrow H_2NCH_2CONHCH_2CO_2H + H_2O$ [1]

(ii) Skeletal formula required

[1] [2]

(b) (i) α helix

[1] β pleated sheet [1]

(ii) Students should choose one of the structures below

For β pleated sheet: For α helix:

Need to show a helix Need to show two parallel 'zig-zag' with C=O - - - H-N strands with C=O - - - H-N between

between turns them

Whichever is chosen, overall structure [1] position of H bonds [1]

[4]

(c)

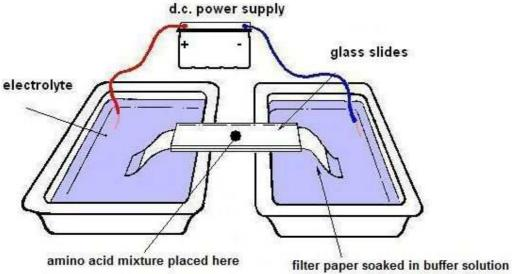
amino acid residue 1	amino acid residue 2	type of bonding
-HNCH(CH ₂ CH ₂ CH ₂ CH ₂ NH ₂)CO-	HNCH(CH ₂ CH ₂ CO ₂ H)CO-	lonic bonds or hydrogen bonds
-HNCH(CH ₃)CO-	-HNCH(CH₃)CO-	van der Waals'
-HNCH(CH ₂ SH)CO-	-HNCH(CH ₂ SH)CO-	Disulfide bonds
-HNCH(CH ₂ OH)CO-	-HNCH(CH ₂ CO ₂ H)CO-	Hydrogen bonds

[4]

[Total: 10]

Page 8	Mark Scheme: Teachers' version	Syllabus	Paper
	GCE A LEVEL – October/November 2011	9701	42

7 (a) Sketch and label the apparatus used to carry out electrophoresis e.g



		amino acid mixture placed here filter paper soaked in buffer solution	
	Ма	rks: power supply / electrolyte + filter paper / buffer / acid mixture central	4 × [1] [4]
(b)	(i)	pH of the buffer Charge on the amino acid species	[1] [1]
	(ii)	Size of the amino acid species / $M_{\rm r}$ Voltage applied Magnitude of the charge (on the amino acid species) Temperature	[1] [1] [1] (max 3) [max 3]
(c)	(i) (ii)	They have insufficient electron density / only one electron Sulfur because it has the greatest atomic number / number of electrons	[1] [1] [1] [3]

[Total: 10]

Page 9	Mark Scheme: Teachers' version	Syllabus	Paper
	GCE A LEVEL – October/November 2011	9701	42

8 (a)

traditional material	modern polymer used
Paper/cardboard/wood/leaves hessian/hemp/jute steel/aluminium	PVC in packaging
Cotton/wool/linen	Terylene in fabrics
Glass/china/porcelain/earthenware metal/leather	Polycarbonate bottle

 $3 \rightarrow 2 \text{ marks}, 2 \rightarrow 1 \text{ mark}$

[2]

(b)	Rea	asons: Plastics/polymers pollute the environment for a long time do not decompo biodegrade quickly They are mainly produced from oil Produce toxic gases on burning	se/ [1] [1] [1] max two
		ategy 1: Recycle polymer waste / use renewable resources ategy 2: Develop biodegradable polymers	[1] [1] [max 3]
(c)	Cor or nyle	C mbustion would produce HCl / dioxins as a pollutant on/acrylic mbustion would produce HCN	[1] [1] [1] [2]
(d)	(i)	Polythene (or other addition polymer)	[1]
	(ii)	Addition polymerisation	[1]
		The polymer chains don't have strong bonds between them – easy to melt Could be answered with a suitable diagram	[1] [3]

[Total: 10]