

## UNIVERSITY OF CAMBRIDGE INTERNATIONAL EXAMINATIONS General Certificate of Education Advanced Level

ECONOMICS 9708/32

Paper 3 Multiple Choice (Supplement)

May/June 2012

1 hour

Additional Materials: Multiple Choice Answer Sheet

Soft clean eraser

Soft pencil (type B or HB is recommended)

## **READ THESE INSTRUCTIONS FIRST**

Write in soft pencil.

Do not use staples, paper clips, highlighters, glue or correction fluid.

Write your name, Centre number and candidate number on the Answer Sheet in the spaces provided unless this has been done for you.

There are **thirty** questions on this paper. Answer **all** questions. For each question there are four possible answers **A**, **B**, **C** and **D**.

Choose the one you consider correct and record your choice in soft pencil on the separate Answer Sheet.

## Read the instructions on the Answer Sheet very carefully.

Each correct answer will score one mark. A mark will not be deducted for a wrong answer. Any rough working should be done in this booklet.



- 1 When is economic efficiency achieved in an economy?
  - A when nobody can become better off without somebody else becoming worse off
  - **B** when the economy is operating at its natural rate of unemployment
  - C when the level of social costs is minimised
  - **D** when the rate of economic growth is maximised
- 2 The table shows the total utility that an individual obtains from consuming different quantities of a good.

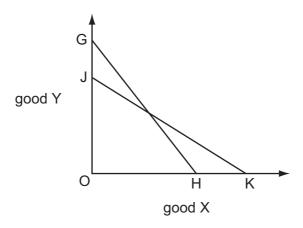
quantity of good (units)	total utility (units)
1	20
2	36
3	50
4	62
5	72
6	80

The individual's marginal utility of money is \$1 = 3 units of utility.

What is the maximum quantity of the good that the individual will buy when its price is \$4?

Α	2 units	В	3 units	C	4 units	D	5 units
_	Z armo		o armo	•	i ariito		o armo

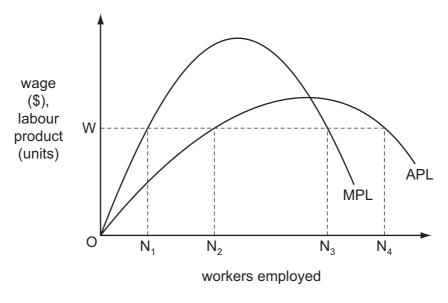
3 The curve GH in the diagram is a consumer's initial budget line.



Which combination could cause the budget line to shift to JK?

	price of good X	consumers' money income
Α	decrease	decrease
В	decrease	increase
С	increase	decrease
D	increase	increase

4 The diagram shows a perfectly competitive firm's average product of labour (APL) and marginal product of labour (MPL) curves.



The market price of the firm's product is \$1.

How many workers will the firm employ at a wage of OW?

- $\mathbf{A}$  ON<sub>1</sub>
- B ON<sub>2</sub>
- C ON<sub>3</sub>
- D ON<sub>4</sub>

**5** A firm experiences diseconomies of scale over its entire range of output.

What is the shape of its long-run average cost curve?

- A It is horizontal.
- **B** It is 'U' shaped.
- **C** It slopes downwards.
- **D** It slopes upwards.
- **6** Which is a financial economy of scale?
  - A lower costs in raising capital
  - B lower costs of marketing
  - C lower risk due to diversification
  - **D** lower variable costs of production
- 7 The table shows a firm's total costs of production.

production (tonnes)	total cost (\$)
0	40
1	60
2	70
3	80
4	90
5	100

What is the average variable cost of producing 5 tonnes of output?

**A** \$8.00

**B** \$10.00

**C** \$12.00

**D** \$20.00

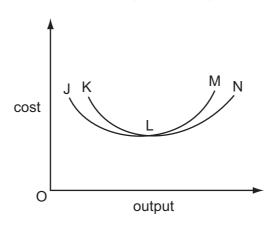
8 An economist calculates that a firm has incurred the following costs over the course of a year.

	\$(000)
wages and salaries	150
opportunity cost of owner's time	35
materials	80
rent	30
marketing fees	20
interest on bank loans	25
interest forgone on finance provided by owner	10

By how much does total cost as defined by an economist exceed the total cost as defined by an accountant?

- **A** \$75 000
- **B** \$45 000
- **C** \$35 000
- **D** \$10 000

9 The diagram shows a firm's short-run and long-run average cost curves.



Which curve is the firm's long-run average cost curve?

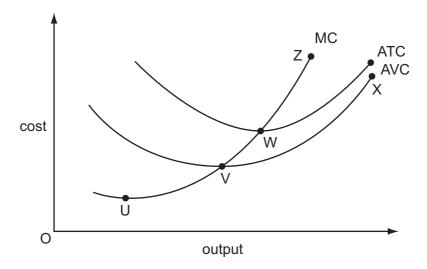
- **A** JLN
- **B** JLM
- C KLM
- ) KLN

**10** The five firm concentration ratio for an industry changes from 50 % to 60 %.

Which statement about the industry is correct?

- A Each firm has become more efficient.
- **B** The industry has become more oligopolistic.
- **C** The industry has benefited from external economies of scale.
- **D** The industry now has fewer barriers to entry.

11 The diagram shows the cost curves of a firm in a perfectly competitive market.



Which segment of a curve shows the quantity that the firm would be willing to supply to the market in the short-run?

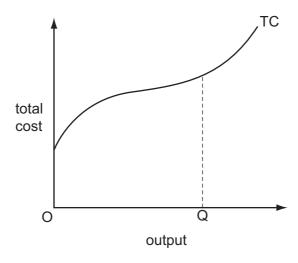
- A VX
- **B** UZ
- C VZ
- **D** WZ

**12** A perfectly competitive firm is currently producing at a level of output where its marginal cost is above both its average total cost and the market price.

What will be the effect on price and output if the firm were to maximise its profit?

	effect on output	effect on price	
Α	decrease	increase	
В	decrease	unchanged	
С	increase	decrease	
D	increase	unchanged	

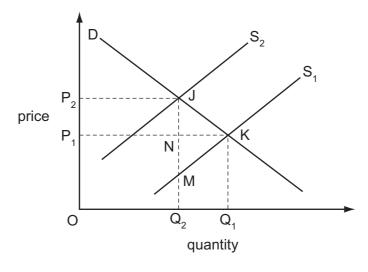
13 The diagram shows a firm's short-run total cost curve (TC).



What is minimised at output OQ?

- A average fixed cost
- **B** average total cost
- C average variable cost
- D marginal cost

14 In the diagram the imposition of a tax on a commodity causes its supply curve to shift from  $S_1$  to  $S_2$ .



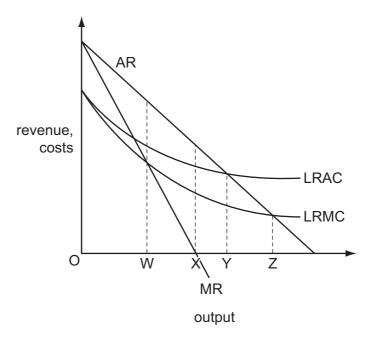
Which area measures the resulting deadweight loss?

- $\mathbf{A}$   $P_1P_2JK$
- B JKQ<sub>1</sub>Q<sub>2</sub>
- C JKM
- **D** JKN

**15** A good gives rise to external benefits and is produced under conditions of imperfect competition.

Which statement must be true?

- A Benefits to consumers exceed the benefits to society.
- **B** Firms producing the good will make a loss.
- **C** Output of the good is below the socially optimum level.
- **D** Social costs of production exceed private costs.
- 16 The diagram shows the long-run cost and revenue curves of a monopolist.



Which level of output satisfies the condition for an efficient allocation of resources?

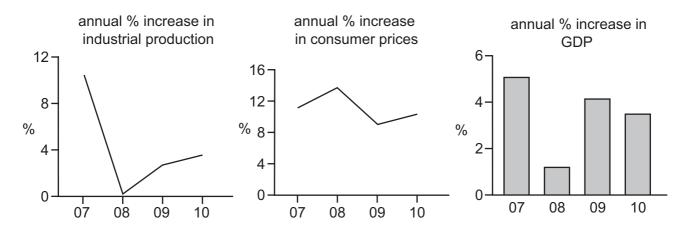
- A OW
- **B** OX
- C OY
- **D** OZ

**17** A government uses real personal disposable income per head as a measure of the standard of living.

What does this measure **not** take into account?

- A the distribution of income
- B the level of national income
- **C** the size of the population
- D the average price level

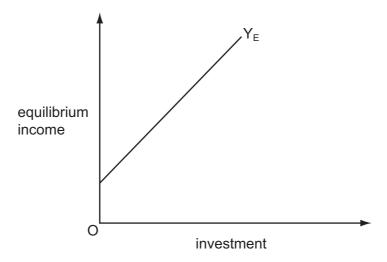
18 The graphs indicate economic performance in a country between 2007 and 2010.



Which conclusion may be drawn from the graphs?

- A Between 2007 and 2008 industrial production and GDP fell but prices rose.
- **B** Between 2008 and 2009 the rates of growth of industrial production, GDP and prices all increased.
- **C** GDP and industrial production were at their lowest in 2008.
- **D** At no time did industrial production, GDP or prices fall.
- 19 Which represents an injection into an economy's circular flow of income?
  - A a balance of trade surplus
  - B a government budget surplus
  - **C** the retained profits of private companies
  - **D** household saving
- **20** According to monetarist theory, what will be the short-run effect of an unexpected increase in the money supply?
  - A an appreciation of the foreign exchange rate
  - B an increase in output
  - C an increase in real wages
  - **D** an increase in the rate of interest

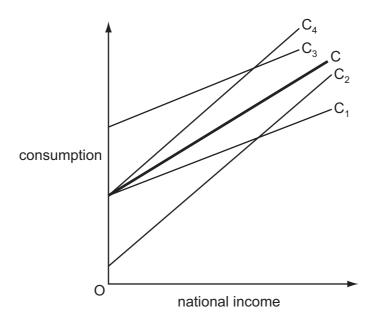
21 In the diagram, Y<sub>E</sub> indicates the equilibrium level of income corresponding to different levels of investment.



What does the slope of the line  $Y_E$  measure?

- A the investment multiplier
- **B** the marginal propensity to save
- C the rate of growth of investment
- **D** the rate of growth of national income

22 In the diagram, C is an economy's initial relationship between consumption and national income.



Which curve could show the economy's new consumption function following a reduction in the rate of unemployment benefits?

- **A** C<sub>1</sub>
- $\mathbf{B}$   $\mathbf{C}_2$
- $\mathbf{C}$   $\mathbf{C}_3$
- **D** C<sub>4</sub>

						11				
23	Wh	What would result in an increase in the volume of bank deposits?								
	Α	an increase in	the p	oublic's desire	e to hole	d cash				
	В	an increase in	gove	ernment expe	nditure	financed by	borrowi	ng from the	central bank	
	С	an increase in	the p	proportion of	their de	posits that ba	anks ho	ld in cash		
	D	an open marke	t sal	e of securitie	s by the	e central banl	<			
24	In a	a banking systen	n all	banks mainta	ain 10 %	6 of deposits	as cash	۱.		
	Cu	stomers withdrav	w \$2	0 000 in cash	۱.					
	Assuming no subsequent net change in notes and coins in circulation, by how much will the banks have to reduce their net loans?						h will the			
	Α	\$2000	В	\$18 000	С	\$180 000	D	\$220 000		
25		Which change is most likely to increase both economic growth and economic development in the ong-run?								
	A a decrease in the savings ratio									
	В	B an increase in investment in human capital								
	С	C the depletion of non-renewable resources								
	D	the greater use	of o	compulsory o	vertime	working of la	bour			
26	Wh	at is likely to res	ult fi	rom the disco	very of	oil reserves i	in a dev	eloping eco	onomy?	
	Α	a more equal d	listrik	oution of inco	me and	d wealth				
	В	B an increase in the real exchange rate								
	С	an increase in the competitiveness of commercial agriculture								
	D	a reduction in t	he v	olume of imp	orts of	manufactured	d goods	;		
27		nat will be most li	-		a coun	try's national	output	in the short	t run but to in	crease its

## potential for long-run growth?

- A a decrease in the level of import tariffs
- В a decrease in the rate of immigration
- C an increase in female participation in the labour force
- an increase in the money supply D

28 The number of people employed in a country and the level of unemployment both decrease.

What could explain this?

- A net inward immigration
- **B** an increase in the level of unemployment benefits
- C an increase in the age at which state pensions are payable
- **D** an increase in the number of students
- 29 What would be an appropriate government action to reduce both a balance of payments current account surplus and the rate of inflation?
  - A increase the money supply
  - **B** increase direct taxes
  - C remove tariffs on imports
  - **D** devalue the currency
- **30** The government of Lesotho introduces a programme to promote exports and to encourage firms to grow by subsidising local entrepreneurs.

What effect is this likely to have on incomes, the balance of payments current account deficit and government expenditure in Lesotho?

	incomes	balance of payments current account deficit	government expenditure
Α	fall	uncertain	rise
В	rise	reduce	no change
С	fall	reduce	rise
D	rise	uncertain	rise

Permission to reproduce items where third-party owned material protected by copyright is included has been sought and cleared where possible. Every reasonable effort has been made by the publisher (UCLES) to trace copyright holders, but if any items requiring clearance have unwittingly been included, the publisher will be pleased to make amends at the earliest possible opportunity.

University of Cambridge International Examinations is part of the Cambridge Assessment Group. Cambridge Assessment is the brand name of University of Cambridge Local Examinations Syndicate (UCLES), which is itself a department of the University of Cambridge.