

	UNIVERSITY OF CAMBRIDGE INTERNATIONAL EXAMINATIONS International General Certificate of Secondary Education
CANDIDATE NAME	
CENTRE NUMBER	CANDIDATE NUMBER
BIOLOGY	0610/02

Paper 2 Core

**October/November 2009** 1 hour 15 minutes

Candidates answer on the Question Paper.

No Additional Materials are required.

## **READ THESE INSTRUCTIONS FIRST**

Write your Centre number, candidate number and name on all the work you hand in.

Write in dark blue or black pen.

You may use a pencil for any diagrams or graphs.

Do not use staples, paper clips, highlighters, glue or correction fluid.

DO NOT WRITE IN ANY BARCODES.

Answer all questions.

At the end of the examination, fasten all your work securely together. The number of marks is given in brackets [] at the end of each question or part question.

For Exam	iner's Use
1	
2	
3	
4	
5	
6	
7	
8	
9	
10	
Total	

## This document consists of 15 printed pages and 1 blank pages.



Vertebrates can be classified by their external features.	For Examiner's
Complete the paragraph by using the name of a vertebrate class in each space.	Use
Some vertebrates have scales all over their skin. If they also have nostrils that allow air	
into their lungs and two pairs of legs they are	
Some vertebrates have wings. If their body is also covered in feathers they are	
, but if their body has fur they are	
Vertebrates that do not have feathers, fur or scales on the outside of their body are	
[Total: 4]	

2

**2** (a) Fig. 2.1 shows a partly completed diagram of a palisade cell.

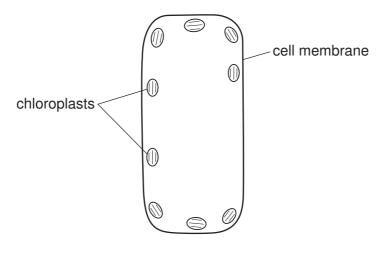
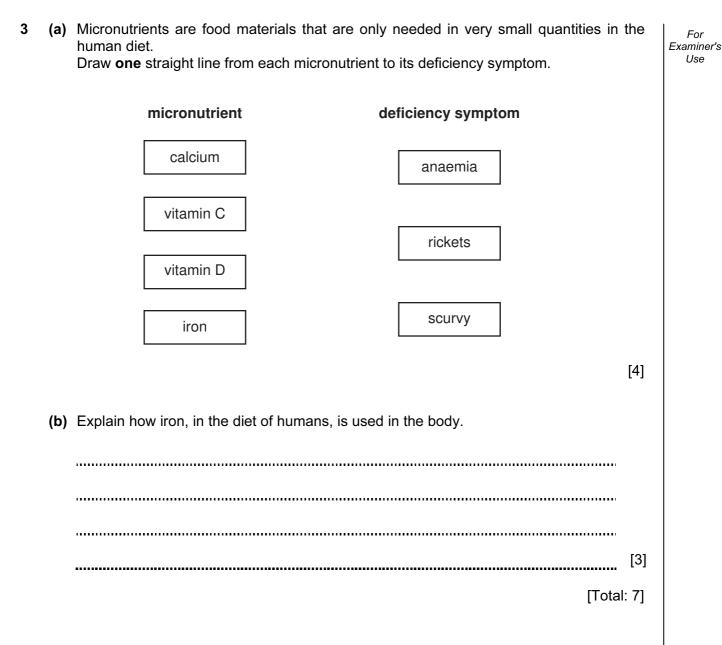


Fig. 2.1

Complete the diagram to show the other major components of this cell. Label all the components that you have added to Fig. 2.1. [4] (b) State precisely where palisade cells are found in a plant. [2] [Total: 6]



4 (a) Enzyme activity is vital in human digestion.

Complete Table 4.1 by choosing appropriate words from the list.

amino acids	amylase	cellulose		fatty acids	
hydrochloric acid	lipase	protein	starch	water	

5

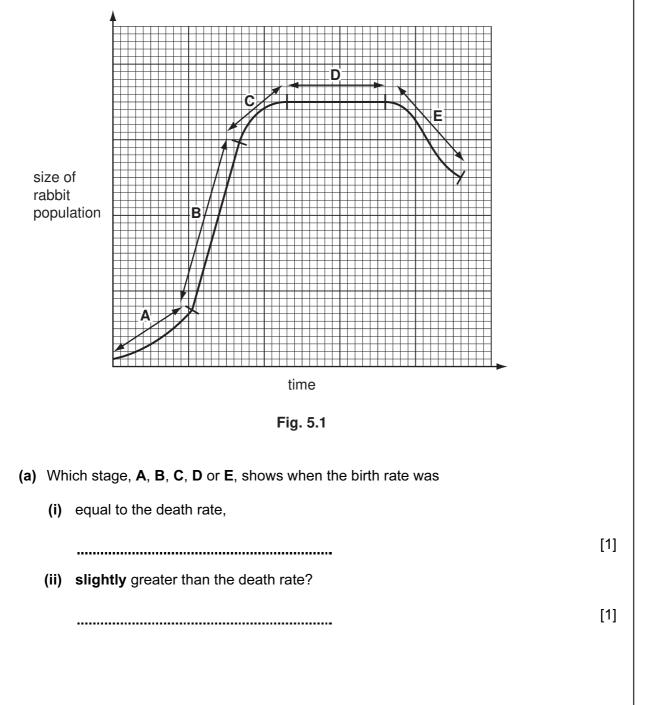
Table 4.1				
substrate	enzyme	product		
fat		glycerol +		
	protease			
		maltose		
		[6]		

(b) Maltose is changed into glucose.(i) Which part of the blood carries glucose?

## [1] (ii) Which process, happening in all living cells, needs a constant supply of glucose? [1] (iii) Excess glucose is stored. Which carbohydrate is glucose changed into for storage? [1] ..... (iv) Which organ is the main store of this carbohydrate? [1] ..... (v) Name a hormone that causes glucose to be released from storage. [1] ..... [Total: 11]

For Examiner's Use **5** Rabbits are primary consumers. Fig. 5.1 shows changes in the population of rabbits after a small number were released on an island where none had previously lived.

For Examiner's Use



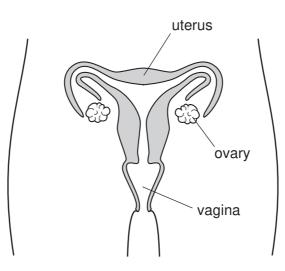
(b) (i) Suggest two factors that allowed the change in the rabbit population during stage B. Examiner's 1. \_\_\_\_\_ 2. \_\_\_\_\_ [2] (ii) Suggest two reasons for the change in the rabbit population during stage E. 1. \_\_\_\_\_ 2. [2] 

[Total: 6]

For

Use

- 8
- 6 (a) Fig. 6.1 shows the female reproductive system.





Describe the functions of each of the following structures in the female reproductive system.

(i) ovary

		[2]
(ii)	uterus	
		[1]
(iii)	vagina	
		[1]

(b) Explain the purpose of the events that happen during the menstrual cycle in human females.

[Total: 7]

10 Fig. 7.1 shows a food web for a habitat in Europe. For Examiner's Use kestrels fleas wrens aphids goldfinches caterpillars bank voles grass hogweed ivy oak tree Fig. 7.1 (a) (i) In the space below draw a food chain consisting of four organisms. The organisms must be part of the food web in Fig.7.1. [2] (ii) Explain what is meant by the terms herbivore and carnivore and in each case give an example from the food web in Fig. 7.1. herbivore \_\_\_\_\_ carnivore [3] (ili) Name an animal in the food web in Fig.7.1 that would normally be present in far greater numbers than the animal on which it feeds. [1]

© UCLES 2009

[Total: 10]

Gaseous exchange takes place while air flows in and out of the lungs.			
(a)	State three ways in which inspired air is different from expired air.	Examiner's Use	
	1		
	2.		
	3.		
	[3]		
	List three features of gaseous exchange surfaces that help to make them more efficient.		
	1		
	2.		
	3.		
	[3]		

[Total: 6]

9	(a)	(i)	Define osmosis.		For Examiner's
					Use
				501	
				[3]	
		(ii)	Osmosis is considered by many scientists to be a form of diffusion.		
			Suggest two ways in which diffusion is different from osmosis.		
			1		
			2.		
				[2]	
	(b)	(i)	Explain how root hair cells use osmosis to take up water.		
				101	
				[2]	
		(ii)	The land on which a cereal crop is growing is flooded by sea water.		
			Suggest the effect sea water could have on the cereal plants.		
				[4]	
			[Total:	11]	

**10** (a) In *Drosophila*, the fruit fly, wing length is controlled by a single gene.

Wing length can be long or short. A long winged male fruit fly was crossed with a short winged female. All of their offspring, the second generation, had long wings. When the second generation flies were interbred, to produce a third generation, some of the offspring had long wings and some had short wings.

For Examiner's Use

(i) Which wing length is controlled by the recessive allele?

						[1]
(ii)	Complete the	genetic diagi	ram, using the	symbols <b>R</b> and	<b>r</b> to represent the	alleles.
	<u>Parents</u> (first generati	malo on)	e	female		
	phenotypes		wings		wings	
	genotypes					
	gametes	$\bigcirc$	$\bigcirc$	$\bigcirc$	$\bigcirc$	
	<u>Offspring</u> (second gen	eration)				
	genotypes					
	phenotypes					[5]

(iii)	If the third generation consisted of 464 offspring how many would be expected to	
	have short wings?	E

For Examiner's Use

Show your working.

	[2]
(b)	The female parent fruit fly was crossed with one of her male offspring from the second generation.
	Draw a genetic diagram to show this cross <b>and</b> state the ratio of the offspring phenotypes.
	genetic diagram
	ratio of offspring phenotypes
	[4]
	[Total: 12]

## **BLANK PAGE**

Permission to reproduce items where third-party owned material protected by copyright is included has been sought and cleared where possible. Every reasonable effort has been made by the publisher (UCLES) to trace copyright holders, but if any items requiring clearance have unwittingly been included, the publisher will be pleased to make amends at the earliest possible opportunity.

University of Cambridge International Examinations is part of the Cambridge Assessment Group. Cambridge Assessment is the brand name of University of Cambridge Local Examinations Syndicate (UCLES), which is itself a department of the University of Cambridge.