		F CAMBRIDGE INTERNATIONAL EXAMINATIONS al General Certificate of Secondary Education
		F CAMBRIDGE INTERNATIONAL EXAMINATIONS al General Certificate of Secondary Education
	MATHEMATICS	
	Paper 2 (Extende	d) 0580/02 0581/02
		n the Question Paper. Electronic calculator Geometrical instruments May/June 2005 Mathematical tables (optional) Tracing paper (optional) 1hour 30 minutes
Candidate Name		
Centre Number		Candidate Number
READ THES	E INSTRUCTIONS FI	RST
Write in dark You may use Do not use s DO NOT WR	blue or black pen in th a pencil for any diagra taples, paper clips, hig RITE IN THE BARCOD	hlighters, glue or correction fluid. E.
do not wf	RITE IN THE GREY AR	EAS BETWEEN THE PAGES.
-	needed for any questio	n it must be shown below that question. ackets [] at the end of each question or part question.

The total number of marks for this paper is 70.

Electronic calculators should be used.

If the degree of accuracy is not specified in the question, and if the answer is

not exact, give the answer to three significant figures. Given answers in

degrees to one decimal place.

For π , use either your calculator value or 3.142.

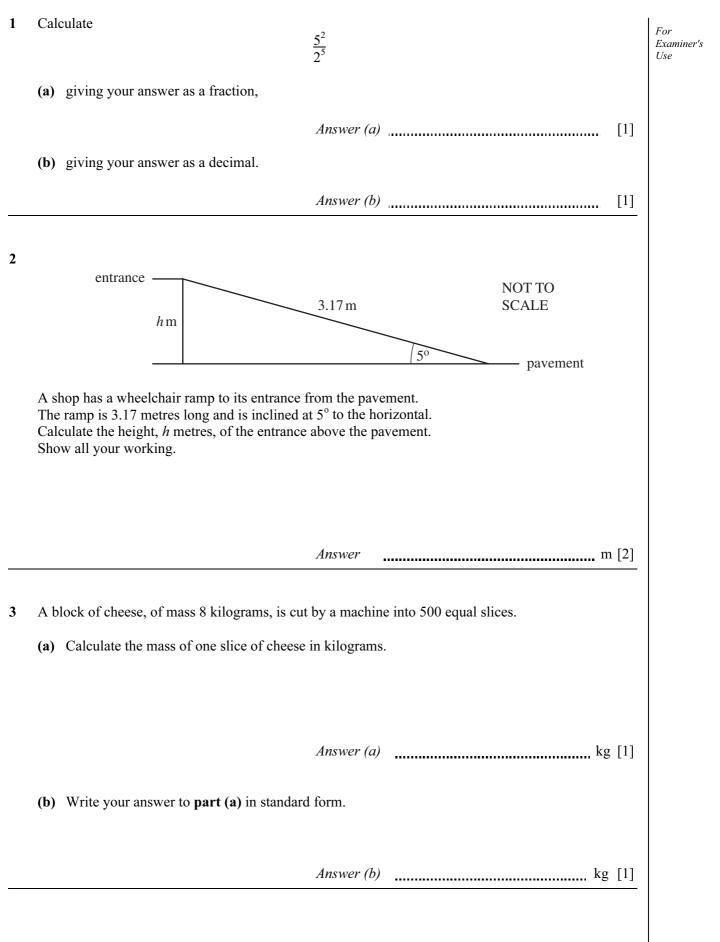
This document consists of **11** printed pages and **1** blank page.



UNIVERSITY of CAMBRIDGE International Examinations

[Turn over

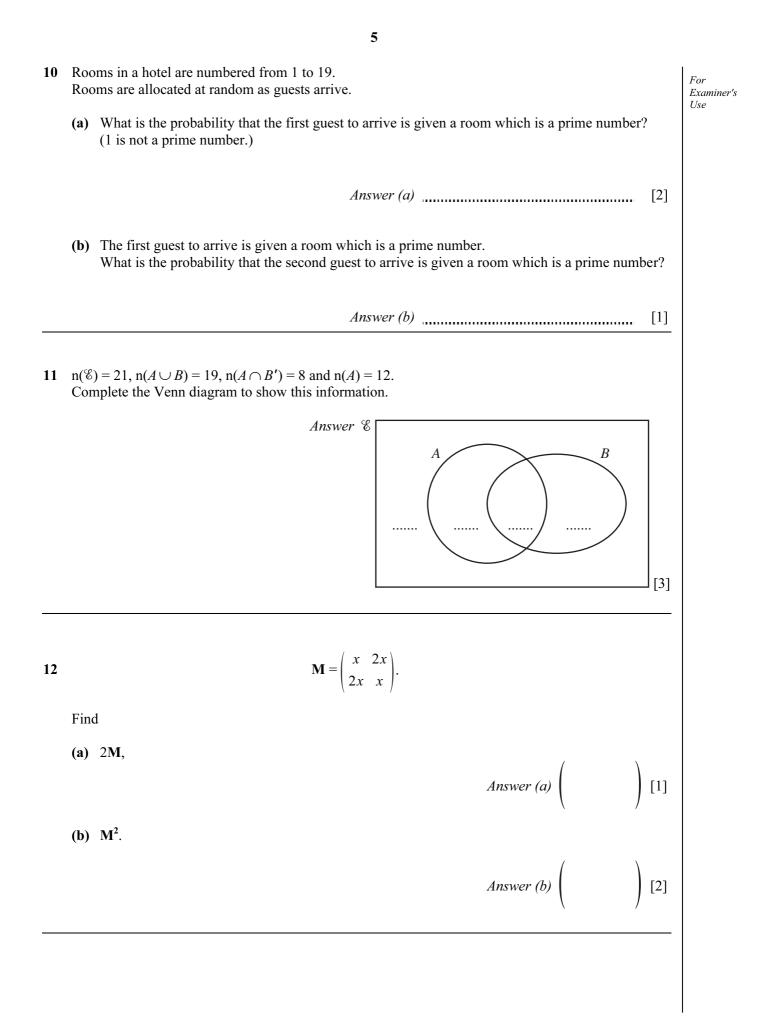
For Examiner's Use



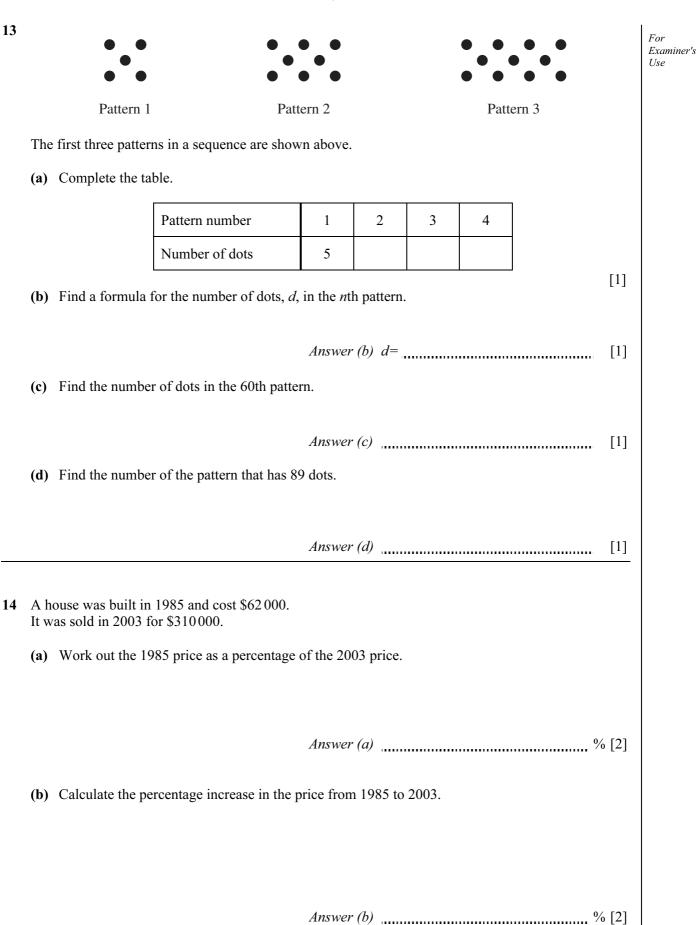
Calculate the value of $(\cos 40^{\circ})^2 + (\sin 40^{\circ})^2$.
Answer [2]
(a) Write down the order of rotational symmetry of the diagram.
<i>Answer (a)</i> [1]
(b) Draw the lines of symmetry on the diagram. [1]
A square <i>ABCD</i> , of side 8 cm, has another square, <i>PQRS</i> , drawn inside it. <i>P,Q,R</i> and <i>S</i> are at the midpoints of each side of the square <i>ABCD</i> , as shown in the diagram. A P P R P
(a) Calculate the length of PQ .
<i>Answer (a)</i>
(b) Calculate the area of the square <i>PQRS</i> .

3

7	To raise money for charity, Jalaj walks 22 km, correct to the nearest kilometre, every day for 5 days.			
	(a) Complete the statement in the answer space for the distance, d km, he walks in one day.	Examiner's Use		
	Answer (a) $\leq d <$ [2]			
	(b) He raises \$1.60 for every kilometre that he walks. Calculate the least amount of money that he raises at the end of the 5 days.			
	Answer (b) \$[1]			
8	Solve the simultaneous equations $\frac{1}{2}x + 2y = 16,$			
	$2x + \frac{1}{2}y = 19.$			
	Answer $x =$			
	y = [3]			
9	The wavelength, w, of a radio signal is inversely proportional to its frequency, f. When $f = 200$, $w = 1500$.			
	(a) Find an equation connecting f and w .			
	<i>Answer</i> (<i>a</i>) [2]			
	(b) Find the value of f when $w = 600$.			
	Answer (b) $f = $ [1]			



6



- **15** The points A(6,2) and B(8,5) lie on a straight line.
 - (a) Work out the gradient of this line.

Answer (a) [1]

(b) Work out the equation of the line, giving your answer in the form y = mx + c.

Answer (*b*) [2]

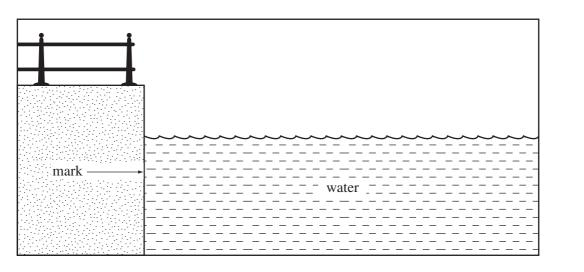
16 Simplify

$$\frac{x+2}{x} - \frac{x}{x+2}$$

Write your answer as a fraction in its simplest form.

Answer [3]

17



The height, h metres, of the water, above a mark on a harbour wall, changes with the tide. It is given by the equation

$$h = 3\sin(30t)^{\circ}$$

where *t* is the time in hours after midday.

(a) Calculate the value of *h* at midday.

Answer (a) [1]

For Examiner's Use

(b) Calculate the value of h at 1900.

Answer (b) [2]

(c) Explain the meaning of the negative sign in your answer.

Answer (c)		[1]	
------------	--	-----	--

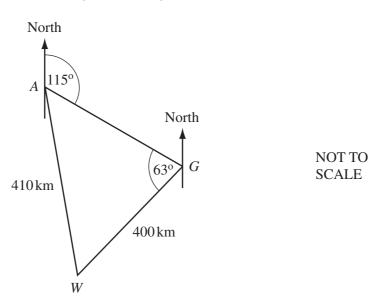
18 Revina has to pass a written test and a driving test before she can drive a car on her own.

The probability that she passes the written test is 0.6.

The probability that she passes the driving test is 0.7. (a) Complete the tree diagram below. Written test Driving test Pass 0.7 Pass 0.6 Fail - Pass 0.7 Fail Fail [1] (b) Calculate the probability that Revina passes only one of the two tests. Answer (b) [3] 19 Solve (a) 0.2x + 3.6 = 1.2, Answer (a) x= [2] **(b)** $\frac{2-3x}{5} < x+2.$

For

Examiner's Use **20** A plane flies from Auckland (*A*) to Gisborne (*G*) on a bearing of 115° . The plane then flies on to Wellington (*W*). Angle $AGW = 63^{\circ}$.



(a) Calculate the bearing of Wellington from Gisborne.

Answer (a) [2]

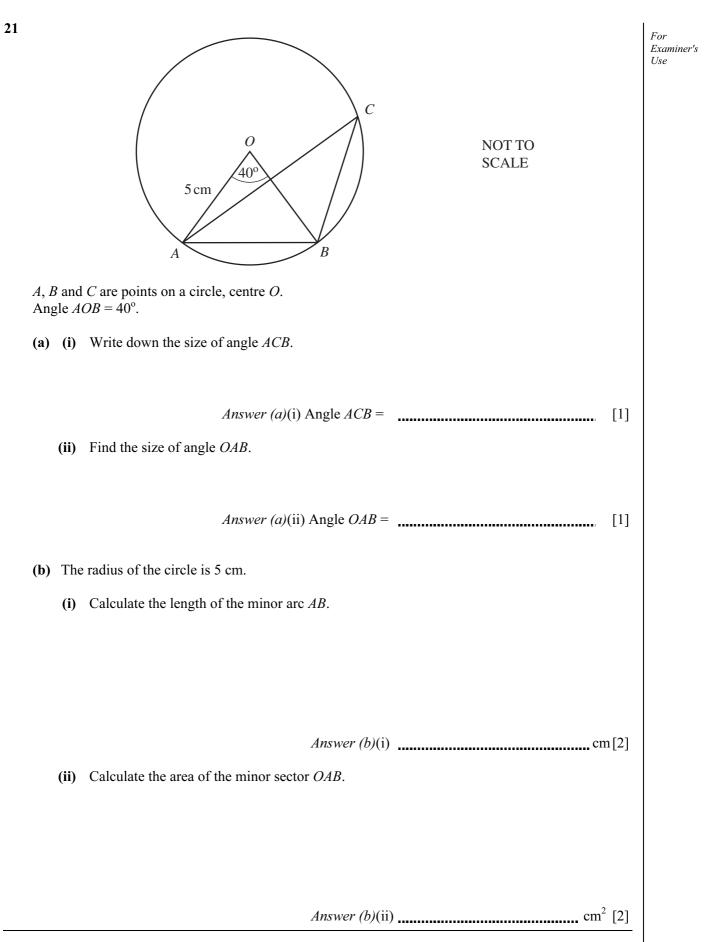
(b) The distance from Wellington to Gisborne is 400 kilometres. The distance from Auckland to Wellington is 410 kilometres.

Calculate the bearing of Wellington from Auckland.

Answer (b) [4]

10

For Examiner's Use



BLANK PAGE

Permission to reproduce items where third-party owned material protected by copyright is included has been sought and cleared where possible. Every reasonable effort has been made by the publisher (UCLES) to trace copyright holders, but if any items requiring clearance have unwittingly been included, the publisher will be pleased to make amends at the earliest possible opportunity.

University of Cambridge International Examinations is part of the University of Cambridge Local Examinations Syndicate (UCLES), which is itself a department of the University of Cambridge.