

UNIVERSITY OF CAMBRIDGE INTERNATIONAL EXAMINATIONS International General Certificate of Secondary Education

mmn. xiremed abers.com

*	
9	
9	
_	
0	
9	
4	
W	
7	
2	
5	

CANDIDATE NAME				
CENTRE NUMBER		CANDIDATE NUMBER		

MATHEMATICS

0580/03, 0581/03

Paper 3 (Core)

May/June 2007

2 hours

Candidates answer on the Question Paper.

Additional Materials:

Electronic calculator Geometrical instruments

T

Mathematical tables (optional)

Tracing paper (optional)

READ THESE INSTRUCTIONS FIRST

Write your Centre number, candidate number and name on all the work you hand in.

Write in dark blue or black pen.

You may use a pencil for any diagrams or graphs.

Do not use staples, paper clips, highlighters, glue or correction fluid.

DO NOT WRITE IN ANY BARCODES.

Answer all questions.

If working is needed for any question it must be shown below that question.

Electronic calculators should be used.

If the degree of accuracy is not specified in the question, and if the answer is not exact, give the answer to three significant figures. Give answers in degrees to one decimal place.

For π , use either your calculator value or 3.142.

At the end of the examination, fasten all your work securely together.

The number of marks is given in brackets [] at the end of each question or part question.

The total of the marks for this paper is 104.

For Examiner's Use

This document consists of 12 printed pages.



1	(a)	Fine	d the value of				For Examiner's
		(i)	5 ⁰ ,				Use
				Answer(a)(i)		[1]	
		(ii)	the square root of 64,				
				Answer(a)(ii)		[1]	
		(iii)	the cube root of 64,				
				Answer(a)(iii)		[1]	
		(iv)	the integer closest in value to $(1.8)^3$.				
				Answer(a)(iv)		[1]	
	(b)	Wri	te down				
		(i)	a common factor of 15 and 27, which	h is greater than 1	1,		
				Answer(b)(i)		[1]	
		(ii)	a common multiple of 10 and 12.				
				Answer(b)(ii)		[1]	
	(a)	(i)	Two of the feature of 2007 are square	a numbara. Ona (of those is 1		
	(c)	(i)	Two of the factors of 2007 are square Find the other square number.	e numbers. One c	of these is 1.		
			That the other square number.				
				Answer(c)(i)		[1]	
		(ii)	Write down the two factors of 2007			[-]	
		()					
				Answer(c)(ii)	and	[2]	

2

	guerite earns \$336 per month. divides her earnings between bills, food, savings and personal spending.	
(a)	Her bills take $\frac{2}{7}$ of her earnings.	
	Show that \$240 is left for her other items. Answer(a)	
		[2]
(b)	She divides the \$240 between food, savings and personal spending in the ratio 5:3:4. Calculate how much she spends on food.	
	Calculate flow fluch she spelles on food.	
	Answer(b) \$	[2]
(c)	She saves the same amount each month. Show that she saves \$720 in one year.	
	Answer(c)	
		[2]
(d)	She invests the \$720 in a bank which pays 6% per year compound interest.	[2]
	How much will this be worth after 2 years?	
	Answer(d) \$	[3]

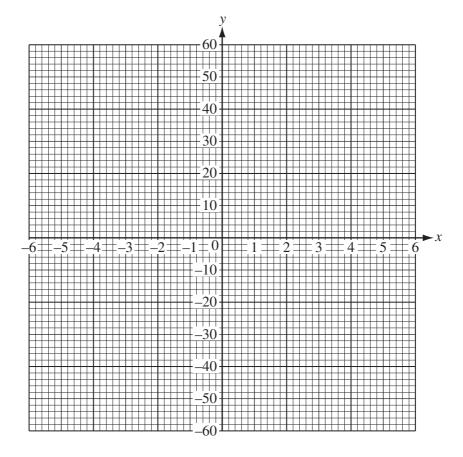
3	(a) Kinetic energy, E , is related to mass, m , a	and velocity, v , by the formula	
	E =	$=\frac{1}{2}mv^2.$	
	(i) Calculate E when $m = 5$ and $v = 12$.		
	(ii) Calculate v when $m = 8$ and $E = 225$	Answer(a)(i) $E = $	[2]
	(iii) Make <i>m</i> the subject of the formula.	Answer(a)(ii) v =	[2]
	(b) Factorise completely $xy^2 - x^2y$.	Answer(a)(iii) m =	[2]
	(c) Solve the equation $3(x-5) + 2(14-3x) = 3x + 2(14-3x)$	Answer(b)= 7.	[2]
		Answer(c) x = $+ y = 13,$ $+ 3y = 9.$	[3]
		Answer(d) x = $y =$	[3]

$$y = \frac{60}{x} \ (x \neq 0).$$

х	-6	-5	-4	-3	-2	-1	1	2	3	4	5	6
у		-12	-15		-30		60				12	10

[2]

- (i) Fill in the missing values of y in the table above.
- (ii) Plot the points on the grid below and draw the graph for $-6 \le x \le -1$ and $1 \le x \le 6$.



[4]

(b) Write down the order of rotational symmetry of the graph.

 $Answer(b) \qquad [1]$

(c) Draw the lines of symmetry of the graph on the grid.

[2]

(d) One line of symmetry intersects the graph at two points.

(i) Write down the co-ordinates of these two points.

Answer(d)(i) (,) and (,) [2]

(ii) Write down the equation of this line of symmetry.

Answer(d)(ii) [1]

(e) Find the gradient of the other line of symmetry.

 $Answer(e) \qquad \qquad [1]$

5	A bag cor	ntains 24 discs.	
	10 1'	1 0 1'	1.7

10 discs are red, 9 discs are green and 5 discs are yellow.

(a) The number of discs of each colour can be shown by three sectors on a pie chart. The sector angle for the red discs is 150°.

Work out the sector angle for

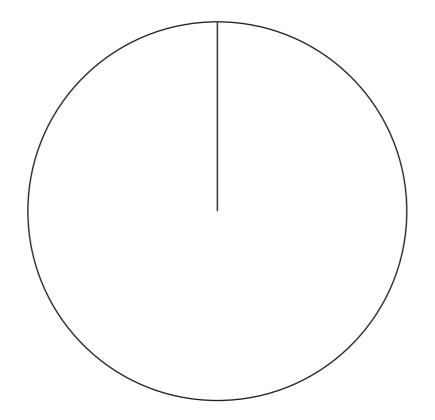
(i) the green discs,

Answer(a)(i) [1]

(ii) the yellow discs.

Answer(a)(ii) [1]

(iii) Complete the pie chart below and label the sectors.

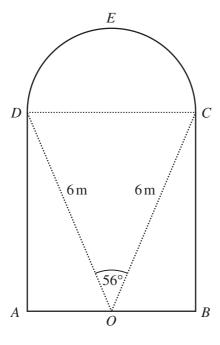


[2]

(b) A disc is chosen at random.					
Find, as a fraction, the probability of each of the following events.		Examiner's Use			
(i) Event A: the disc is red.					
	F13				
Answer(b)(i)	[1]				
(ii) Event B: the disc is red or yellow.					
Answer(b)(ii)	[1]				
(iii) Event C: the disc is not yellow.					
Answer(b)(iii)	[1]				
(c)					
Probability Scale Impossible Certain					
(c)(i)					
The diagram shows a horizontal probability scale.					
Write on the dotted lines in the diagram, the probability of					
(i) an impossible event,	[1]				
(ii) a certain event.	[1]				
† †					
(d) Using the notation, A, B and C, mark the positions of your three answers in part (b) on the Probability Scale diagram in part (c).	[3]				
1 100a0inty Scale diagram in part (c).	[3]				
		I			

6

For Examiner's Use



NOT TO SCALE

ABCED is the cross-section of a tunnel.

ABCD is a rectangle and DEC is a semi-circle. O is the mid-point of AB.

 $OD = OC = 6 \,\mathrm{m}$ and angle $DOC = 56^{\circ}$.

(a) (i) Show that angle $COB = 62^{\circ}$.

Answer(a)(i)

[1]

(ii) Calculate the length of *OB*.

Answer(a)(ii) OB = m [2]

(iii) Write down the width of the tunnel, AB.

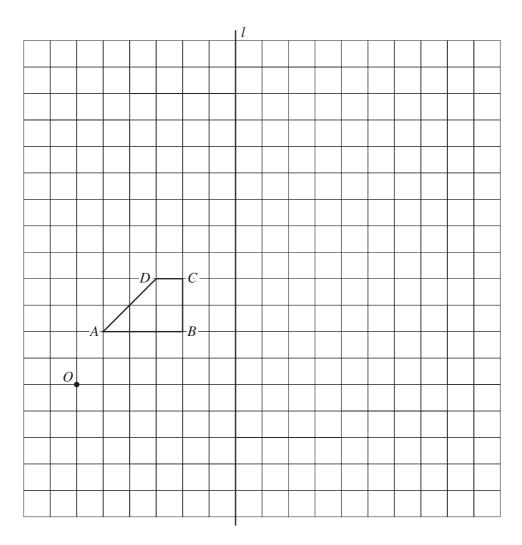
Answer(a)(iii) AB= _____ m [1]

(iv) Calculate the length of *BC*.

(b) C	alculate the area of				
(i	the rectangle ABCD,				
		4 (1)(2)		2 г	21
(;;	the semi sirele DEC	Answer(b)(1)		m^2 [2	2]
(ii	the semi-circle <i>DEC</i> ,				
		Answer(b)(ii)		m^2 [2	2]
(iii) the cross-section of the tunnel.				
		Answer(b)(iii)		m^2 [1]
(c) T	he tunnel is 500 metres long.				
(i)					
(-	,				
		Answer(c)(i)		m^3 [2	21
				_	-
(ii	A car travels through the tunnel at a	constant speed of	of 60 kilometres per hour.		
	How many seconds does it take to g	to through the tur	nnel?		
		, , , , , , , , , , , , , , , , , , , ,		-	2.7
		Answer(c)(ii)		\mathbf{s}	[3]

7

For Examiner's Use



A quadrilateral ABCD, a line l and a point O are shown on the grid above.

(a) Write down the mathematical name for the quadrilateral ABCD.

Answer(a)	7
71113 WCI (U)	-

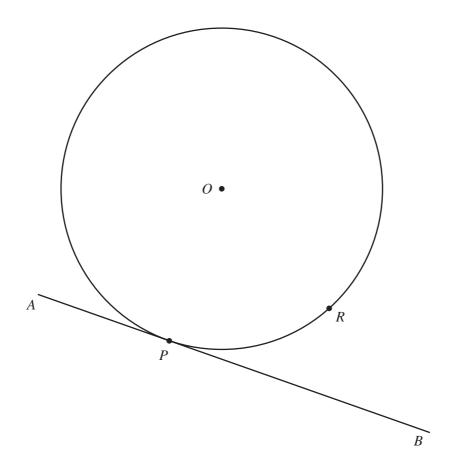
(b) On the grid above, draw the images of the quadrilateral *ABCD* under the following transformations.

(i) Translation by the vector
$$\begin{pmatrix} 9 \\ -3 \end{pmatrix}$$
. Label this image P . [2]

(ii) Reflection in the line l. Label this image Q. [2]

(iii) Rotation, centre A, through 90° anti-clockwise. Label this image R. [2]

(iv) Enlargement, centre *O* and scale factor 3. Label this image *S*. [3]



The diagram shows a circular garden, centre O. A straight path AB touches the circle at P.

- (a) (i) Draw on the diagram the diameter PQ and label the point Q. [1]
 - (ii) Without measuring, write down the size of angle APQ.

$$Answer(a)(ii) Angle APQ =$$
 [1]

- (iii) The point R is marked on the circumference of the circle. Draw the lines PR and QR. [1]
- (iv) Write down the reason why the angle PRQ is 90° .
 - Answer(a)(iv) _______[1]
- (b) Showing all your construction lines, use a straight edge and compasses only to construct
 - (i) the perpendicular bisector of QR, [2]
 - (ii) the bisector of angle PRQ. [2]
- (c) Shade the region of the garden between PQ and QR which is closer to R than to Q and closer to RQ than to RP. [2]

Question 9 is on the next page.

9 In the pattern below each diagram shows a letter E formed by joining dots.

For Examiner's Use

Diagram 1	Diagram 2	Diagram 3	Diagram 4
			• • • • • • • • • •
			• • • • • • • • • •
• • • •	• • • •	••••	• • • • • • • • • •
• • • •		• • • • •	• • • • • • • • • •
• • • •	• • • • •	• • • • •	• • • • • • • • • •
• • • •	• • • • •		• • • • • • • • • •
• • • •			
• • • •			
• • • •	• • • • •		• • • • • • • • •

(a) Draw the next letter E in the pattern.

[1]

(b) Complete the table showing the number of dots in each letter E.

Diagram	1	2	3	4	5
Dots	8	15			

[3]

- (c) How many dots make up the letter E in
 - (i) Diagram 10,

Answer(c)(i) [2]

(ii) Diagram n?

Answer(c)(ii) [2]

(d) The letter E in Diagram n has 113 dots.

Write down an equation in n and use it to find the value of n.

$$Answer(d) n =$$
 [3]

Permission to reproduce items where third-party owned material protected by copyright is included has been sought and cleared where possible. Every reasonable effort has been made by the publisher (UCLES) to trace copyright holders, but if any items requiring clearance have unwittingly been included, the publisher will be pleased to make amends at the earliest possible opportunity.

University of Cambridge International Examinations is part of the Cambridge Assessment Group. Cambridge Assessment is the brand name of University of Cambridge Local Examinations Syndicate (UCLES), which is itself a department of the University of Cambridge.